

2019, Vol. 43, No. 1, 99–116 http://dx.doi.org/10.1037/lhb0000312

# A Meta-Analysis of Differences in Children's Reports of Single and Repeated Events

Dayna M. Woiwod Simon Fraser University

Chelsea L. Sheahan Carleton University Ryan J. Fitzgerald University of Portsmouth

Heather L. Price Thompson Rivers University

#### Deborah A. Connolly Simon Fraser University

When children report abuse, they often report that it occurred repeatedly. In most jurisdictions, children will be asked to report each instance of abuse with as many details as possible. In the current meta-analysis, we analyzed data from 31 experiments and 3099 children. When accuracy was defined as the number of correct details from the target instance (i.e., narrow definition), repeated-event children were less accurate than single-event children. However, we argue that defining accuracy as the number of reported details that were experienced across instances (i.e., broad definition) is more appropriate for repeated events. When a broad definition was applied, single- and repeated-event children were similarly accurate. Importantly, repeated-event children were less likely than single-event children to report details that had never been experienced and they were no more likely to say "I don't know." Overall, repeated-event children were suggestible than single-event children's sensitivity score was higher than repeated-event children's, with no significant difference in response bias as a function of event frequency. We discuss these results in the context of how children's memory for repeated events is organized. We also consider the advantage of applying a broad definition of accuracy for victims of repeated abuse and charging repeated abuse as a continuous offense rather than discrete acts.

#### **Public Significance Statement**

This meta-analysis suggests that a legal requirement to remember details of a particular occurrence is more challenging for children who experienced several similar instances of an event than for those who experienced a single instance of an event. However, when particularization of instances is not required, accuracy is comparable among children who have experienced a repeated and single event.

Keywords: children, meta-analysis, repeated events, script memory

Supplemental materials: http://dx.doi.org/10.1037/lhb0000312.supp

Abuse is a leading reason for children's involvement in the legal system (World Health Organization, 2002). Recent research on judicial decisions (Connolly, Chong, Coburn, & Lutgens, 2015) and from child welfare organizations (Trocmé et al., 2010) in Canada demonstrated that approximately 50% of child sexual

abuse cases involved repeated abuse. Often, there is little to no corroborating evidence in cases of child sexual abuse (CSA); thus, the likelihood that a case will proceed to prosecution will frequently depend on the specificity of the child's report of discrete instances of the alleged abuse (Guadagno, Powell, & Wright,

This article was published Online First December 20, 2018.

Dayna M. Woiwod, Department of Psychology, Simon Fraser University; Ryan J. Fitzgerald, Department of Psychology, University of Portsmouth; Chelsea L. Sheahan, Department of Psychology, Carleton University; Heather L. Price, Department of Psychology, Thompson Rivers University; Deborah A. Connolly, Department of Psychology, Simon Fraser University.

The data for this research can be found at osf.io/avycj.

This work was supported by a grant to Deborah A. Connolly from the Social Sciences and Humanities Research Council of Canada (435-2013-0291).

Correspondence concerning this article should be addressed to Deborah A. Connolly, Department of Psychology, Simon Fraser University, 8888 University Drive, Burnaby, British Columbia V5A 1S6. E-mail: debc@sfu.ca

2006). Legal requirements for discrete charges in most commonlaw jurisdictions require complainants to specify instances of abuse with reasonable particularity (for review, see Woiwod & Connolly, 2017). To fulfill particularization requirements, investigators often try to secure specific details of at least one individual instance of abuse, such as details related to time and place (Guadagno et al., 2006). Accordingly, drawing on the findings from basic laboratory research, forensic interviewing protocols such as the National Institute of Child Health and Human Development [NICHD] Investigative Interview Protocol (Lamb, Orbach, Hershkowitz, Esplin, & Horowitz, 2007) advise forensic interviewers to direct children to describe an instance of alleged abuse, followed by descriptions of other instances if the child reports repeated abuse (see Brubacher, Powell, & Roberts, 2014).

What is a reasonable amount of detail to expect a child who has experienced repeated abuse to provide about one particular instance of abuse? How might this differ from a child who has experienced a single episode? Despite the growing body of literature on children's memory for repeated events, there is no published meta-analysis on how accurate children are when asked to recall an instance after a single or repeated experience and how factors such as age, delay, and the introduction of suggested details may moderate this effect.

In this meta-analysis, we synthesize the findings in the repeatedevent literature to provide a profile of the types of details children report when asked to recount a specific instance of a repeated event and we describe ways in which the reports differ from children who have experienced a single event. We further examine how reports differ for children who have experienced a repeated event as a function of age, delay, and suggested details presented during a biasing interview. This is important because what a child can report about an instance after repeated experiences may be differentially affected by these factors that are frequently a consideration in forensic investigations. We also explore the recent suggestion that redefining accuracy for repeated event children to include *all experienced details* (rather than details from one or more specific instances) will show that repeated-event children are equally or more accurate than single-event children (Price, Connolly, & Gordon, 2016).

#### The Typical Repeated-Event Paradigm

Laboratory studies that have examined children's memory for an instance of a repeated event have employed variations on a common experimental paradigm. In this research, children participate in three to six instances of a novel activity (e.g., a magic show). Across instances, children are typically presented with details that are *fixed*, variable, and/or deviations. Fixed details are experienced in the same way each time (e.g., children are given the same hat to wear in each instance of the magic show; e.g., Connolly & Lindsay, 2001). Variable details have associated options that change predictably across instances (e.g., children are given a magic prop to use during each instance, but the type of prop is different in some or all shows, for instance, a wand, a ring, a kerchief; e.g., Connolly, Gordon, Woiwod, & Price, 2016). Deviations occur when something unexpected occurs during one or more instances (e.g., a fox participates in one instance of the activities: Brubacher, Glisic, Roberts, & Powell, 2011 or a confederate interrupts one instance of the magic shows: Connolly et al., 2016).

After a delay, children are interviewed about discrete instance(s) of the event. Many researchers use a distinct cue and label to identify the target instance that children will be asked to describe during the memory interview (e.g., during the target instance only, children wear a badge and that instance is referred to as "badge day"). The interview may consist of free recall questions (e.g., tell me about all the things that happened during badge day?), cued recall questions (e.g., what did you sit on during badge day?), and/or recognition questions (e.g., on badge day, did you sit on a mat?). Researchers typically code responses into the following categories: correct responses (an option that occurred in the target instance), external intrusion errors (a detail that did not occur in any of the instances and was not suggested), suggested responses (a detail that did not occur in any of the instances and had been suggested), and do not know responses. Some also code internal intrusions (an option that occurred in a nontarget instance).

# The Effects of Age and Delay on Children's Memory for Repeated Events

To understand the predicted effects of age and delay on children's memory for repeated events, we briefly describe the two main theories that apply to memory for repeated events: script theory and fuzzy-trace theory (FTT). According to script theory, a script is a canonically ordered knowledge structure that contains the typical actors, actions, and objects in an event (Hudson & Mayhew, 2009). Details experienced in instances are decontextualized and linked to the script rather than being retained as separate memory traces for specific instances. Therefore, recall of instances is reconstructive rather than reproductive unless the to-be-recalled instance is recalled immediately after the experience (Slackman & Nelson, 1984). According to FTT, gist memory contains the general meaning for the event and memory for specific instances is retained in separate memory traces called verbatim memory (Brainerd & Reyna, 2002). Each time a similar event is experienced, the gist trace is activated and strengthened and a new verbatim trace is laid (Price & Connolly, 2007). FTT asserts that it is possible to retrieve memory for an entire instance if the verbatim trace has not decayed and the retrieval cues activate the verbatim trace (Brainerd & Reyna, 1990).

Both theories purport that recall of instances becomes impoverished over time and more quickly among younger than older children. Generally speaking, the script strengthens faster for older than younger children, and this makes it easier for older children to identify and remember differences in particular instances of a repeated event (Hudson, 1986; Nelson & Gruendel, 1981). Therefore, younger children will show a higher rate of confusion across instances (i.e., internal intrusions) than older children across delays-to-test. FTT notes that younger children's verbatim traces decay faster than older children's (Brainerd & Reyna, 1998; Brainerd, Reyna, & Forrest, 2002; Brainerd, Reyna, Howe, & Kingma, 1990). Thus, older children should be better than younger children at recalling variable options that occurred in a target instance of a repeated event when there is a delay-to-test.

In sum, FTT claims that retrieval of the entire instance is possible if the verbatim trace is identified at retrieval and has not decayed. Script theory describes recall of instances as a reconstructive process, which is similar to the decision-making process described by the source-monitoring framework (discussed below). Both theories predict that older children will outperform younger children in recall of details experienced during an instance because they are more sensitive to event changes (script theory) or because verbatim traces decay more slowly (FTT).

## Are Repeated-Event Children More Suggestible Than Single-Event Children About Variable Options?

There has been debate in the literature as to whether children who experienced a repeated event are more, less, or equally suggestible to children who experienced a single event. Early researchers found that children who experienced a repeated event were more suggestible than children who experienced an event one time in response to recognition (yes/no) questions (Connolly & Lindsay, 2001) but not in response to cued recall questions (Powell, Roberts, Ceci, & Hembrooke, 1999). Powell and Roberts (2002) directly compared children's responses to cued recall and recognition questions and found that children who experienced a repeated event were more suggestible than single-event children in response to recognition questions and equally suggestible to single-event children in response to cued recall questions.

Connolly and Price (2006) argued that a high degree of similarity between the suggested and experienced variable options could increase suggestibility for a repeated event. Answers to cued recall questions showed partial support: older children (6-and 7-year-olds) who had experienced an event four times were more suggestible than older children who had experienced an event one time when details were highly associated; however, this effect did not hold for younger children (4- and 5-year-olds). Roberts and Powell (2006) also found that children (6- and 7-year-olds) who experienced a repeated event were more suggestible than those who had experienced a single event if suggested details were consistent with the theme of the variable detail and less suggestible if suggested details were inconsistent with the theme. Taken together, these findings indicate that when suggested variable details are highly similar to experienced options, suggestibility is increased among both single- and repeated-event children, but the effect is particularly pronounced among repeated-event children.

## Memory for Experienced Details: Narrow Versus Broad Definitions of Accuracy

In the repeated-event literature, accuracy has traditionally been narrowly defined as the number of options of variable details that were correctly attributed to the target instance. When accuracy is defined this way, repeated-event children are less accurate than single-event children (e.g., Powell & Roberts, 2002; Price & Connolly, 2007). Despite having impoverished instance memory, repeated-event children have strong memory for what occurred in the event (see Hudson & Mayhew, 2009 for review). To fully understand the relative accuracy of single- and repeated-event children, researchers must (a) examine the types of errors repeatedevent children tend to make in comparison to single-event children (i.e., internal intrusion vs. external intrusion error rates), and (b) consider how accuracy is defined.

A broad definition of accuracy, to include all experienced details, may present a very different picture of comparative accuracy rates between single- and repeated-event children. It could even result in a reversal such that repeated-event children are more accurate than single-event children. Evidence for this possibility comes from Price et al. (2016) who used a broad definition of accuracy and found that repeated-event children were at least as consistently correct across interviews as single-event children. Therefore, employing a narrow definition may underestimate the extent to which repeated-event children remember experienced details.

We consider both narrow and broad definitions of accuracy for repeated-event children in this meta-analysis. A narrow definition is commonly employed because individual acts of repeated CSA are often charged as discrete offenses. Child complainants must describe one or more instance(s) in reasonable detail to fulfill particularization requirements for discrete charges (Guadagno et al., 2006; Woiwod & Connolly, 2017). A charge is considered to be reasonably particularized if each separate act is delineated by time, place, and/or other specific details that specify the offense charged rather than what generally occurred in the course of the abuse (Podirsky v. The Queen, 1990; S v. The Queen, 1989). Some jurisdictions have recognized that memory for repeated events differs from memory for single events and have adopted continuous CSA legislation that reduces particularization requirements (Woiwod & Connolly, 2017). Although requirements differ for continuous CSA charges across jurisdictions, it is typically sufficient for a complainant to provide a description of what usually occurs along with some details that differentiate between more than one discrete act. In other words, under continuous abuse statutes, children are not required to describe each act with particularity. Given this shift in law, it is especially important that a comprehensive examination of memory for repeated events include definitions reflective of requirements for charging repeated CSA as discrete offenses (i.e., accurate recall of each instance charged) and a continuous offense (i.e., accurate details in the context of the entire event).

### **Present Research**

This meta-analysis fills a gap in the literature on memory for repeated events by providing a comprehensive examination of the ways in which children's repeated-event reports differs from children's single-event reports. Further, this compilation of existing research addresses how broadening the definition of accuracy for repeated-event children highlights the strengths of their memory for what was experienced. Our main research questions are:

- 1. What are the response profiles of repeated- and singleevent children when asked to describe an instance?
- 2. When accuracy is defined broadly, are repeated-event children more, less, or comparably accurate to single-event children?
- 3. Are repeated-event children more suggestible to details presented in an interview than single-event children?
- 4. How do the repeated-event and single-event response profiles differ as a function of age and delay?

Our goal in this meta-analysis is to provide direction for forensic interviewers, investigators, and policymakers to appropriately accommodate complainants of repeated abuse.

#### Method

This meta-analysis followed the PRISMA guidelines (Preferred Reporting Items for Systematic Reviews and Meta-Analyses: Moher, Liberati, Tetzlaff, Altman, The PRISMA group, 2009), which provide a checklist for researchers to use when conducting a systematic review and/or meta-analysis and recommend authors use a flow diagram to demonstrate the four-phases of the process (identification, screening, eligibility, and included sources).

# Literature Search and Inclusion/Exclusion Criteria

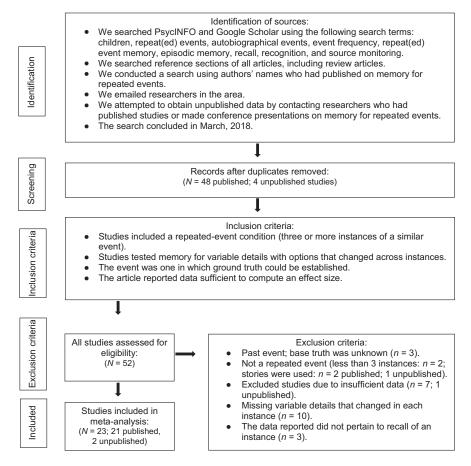
Figure 1 provides an overview of the literature search and the inclusion and exclusion criteria. Methodological approaches vary across studies of children's memory for repeated events and this has important implications for conclusions that can be drawn. Sometimes authors examined children's memory for fixed details; sometimes they examined memory for details that changed in some but not all instances (e.g., hi/lo frequency details); and sometimes they examined details that varied across all instances (e.g., variable details). To study a narrow definition of accuracy, researchers must know the specific instance the child is asked to retrieve; therefore, the detail must not be the same in any two or more instances. To allow for a test of memory for an instance of a repeated event and analogous comparisons to memory for a single event (i.e., one instance of the same event), we

narrowed our focus to studies that contained variable details of a repeated event. Deviations have been examined in relatively few studies (e.g., Brubacher, Glisic, et al., 2011; Connolly et al., 2016; Farrar & Goodman, 1992) and the way that deviations have been manipulated is quite different across studies. If a study included variable details with options that changed in each instance as well as fixed details, data for both variable and fixed details were extracted. However, fixed details do not provide a test of instance memory and we obtained limited data for fixed details. For these reasons, fixed details were not analyzed and we retained only studies that included options of variable details that changed across instances of a repeated event in this meta-analysis.

In the Supplemental Materials (Appendix A and B, respectively), we provide a complete list of (a) excluded studies and (b) included studies with descriptions of study characteristics (e.g., age of participants, number and spacing of repeated events, the target event, delay-to-test).

#### **Final Dataset**

A total of 31 experiments from 23 studies (21 published; 2 unpublished) met the inclusion criteria for the meta-analysis (N = 3099) and are asterisked in the References section. Experiments were divided into those (k = 19) containing a direct comparison between single-event (N = 925) and repeated-event (N = 1053)



*Figure 1.* Flowchart for the search, inclusion, and exclusion criteria for this meta-analysis in accordance with PRISMA guidelines (Moher et al., 2009).

conditions and those (k = 12) containing only a repeated-event condition (N = 1121) and no single-event comparison condition. Publication dates ranged from 1997–2017. The search was concluded in 2018.

### **Data Extraction**

Researchers have assessed memory for single and repeated events via free recall, cued recall, and recognition measures (not all experiments include each type of question). We extracted and analyzed a variety of response types for each of these measures, which are reported in Table 1 and described below. Researchers varied in whether means or proportions were reported, so we converted all means into proportions to facilitate comparisons across experiments. Data for all measures were independently extracted and coded by two authors with expertise in memory for repeated events. Intercoder agreement was 92.98%, and all disagreements were resolved through discussion.

The following types of details could be reported in free and cued recall: correct detail (a detail that occurred in the target instance), internal intrusion (a detail that was experienced by the repeatedevent group in a nontarget instance), external intrusion error (a detail that was not experienced in any of the instances and was not suggested), suggestion (a detail that was not experienced in any of the instances and had been suggested sometime before the final memory interview), and do not know (an expression of uncertainty). Although internal intrusions are not applicable for children in single-event conditions, details classified as internal intrusions in repeated-event conditions were sometimes reported in singleevent conditions (i.e., by chance, single-event children reported details that had been experienced in nontarget instances by repeated-event children; some researchers included these guesses in external intrusion rates rather than reporting external and internal intrusions separately for single-event participants). In this meta-analysis, a narrow definition of accuracy consisted of correct details that occurred in the target instance and a broad definition of accuracy contained correct details that occurred in the target instance plus internal intrusions (i.e., experienced details across instances). Analyses for a broad definition of accuracy were only performed for studies from which we could compute a mean and standard deviation from the original dataset.

The recognition data were used to compute measures derived from signal detection theory (Green & Swets, 1966). Respondents could respond to recognition test items in the affirmative ("yes") or in the negative ("no") for experienced details (true details) or nonexperienced and suggested (false details) that had not been experienced during any of the instances. A hit is a "yes" response for an experienced detail. A false alarm is a "yes" response for a nonexperienced and suggested detail. The hit rate and false alarm rate can be used to compute measures that distinguish between sensitivity and response bias (MacMillan & Creelman, 1991). Sensitivity represents the ability to discriminate between true and false details and can be computed using the formula d' = z(hit

# Table 1 Response Types, Descriptions, and Rate Calculations

Test	Response type	Description	Rate calculation					
Free recall	Correct details (Narrow definition)	Report of detail from target instance	<i>M</i> (Correct Details Reported) Number of Details in Target Instance					
	Internal intrusions	Report of detail from nontarget instance	$\frac{M \text{ (Internal Intrusions Reported)}}{\text{Number of Details in Target Instance}}$					
	Correct + Int. I. (Broad definition)	Report of detail from target or non- target instance	$\frac{M (\text{Correct + Internal Intrusions Reported})}{\text{Number of Details in Target Instance}}$					
	External intrusion errors	Report of detail from none of the instances and was not suggested	<i>M</i> (External Intrusions Reported) Number of Details in Target Instance					
	Suggested details	Report of nonexperienced, suggested detail	M (Suggested Details Reported) Number of Suggested Details					
Cued recall	Correct details (Narrow definition)	Report of detail from target instance	M (Correct Details Reported) Number of Cued Recall Questions for Target Instance					
	Internal intrusions	Report of detail from nontarget instance	$\frac{M \text{ (Internal Intrusions Reported)}}{\text{Number of Cued Recall Questions}}$					
	Correct + Int. I. (Broad definition)	Report of detail from target or non- target instance	<i>M</i> (Correct + Internal Intrusions Reported) Number of Cued Recall Questions for Target Instance					
	External intrusion errors	Report of detail from none of the instances and was not suggested	M (External Intrusions Reported) Number of Cued Recall Questions					
	Don't knows	Report of no answer due to uncertainty	M (Don't Knows Reported) Number of Cued Recall Questions					
	Suggested details	Report of nonexperienced, suggested detail	$\frac{M \text{ (Suggested Details Reported)}}{\text{Number of Suggested Details}}$					
Recognition	Hit	Recognition of detail from target instance	M (Number of Target Instance Details Correctly Recognized) Number of Recognition Questions for Target Instance Details					
	False Alarm	Recognition of suggested detail	M (Number of Suggested Details Falsely Recognized) Number of Recognition Questions for Suggested Details					

rate) – z(false alarm rate). Response bias represents the inclination to respond in the affirmative or the negative and can be computed using the formula  $c = -0.5 \times [z$ (hit rate) + z(false alarm rate)]. Although sensitivity and response bias are conventionally computed at the level of the participant, this approach is only possible if the hit and false alarm rates for each participant are available. We did not have access to these rates and researchers in the primary literature did not use this information to compute signal detection measures. Accordingly, we computed sensitivity and response bias using group-level hit and false alarm rates (see Table 1 for rate calculations across measures).

## **Moderator Variables**

We coded two moderators: age (6.4 years and under, 6.5- to 8.4-year-olds, 8.5- to 10.0-year-olds) and delay between the target instance and the interview (less than one week, one week or more). These groupings were used because they are consistent with the groupings employed in the studies included in this meta-analysis. To minimize noise from differences in experimental procedures across studies, we only included within-study comparisons of age and delay in the moderator analyses.

#### **Meta-Analytic Procedure**

Meta-analytic computations were performed using *Comprehensive Meta-Analysis* software (Version 2.0; Borenstein, Hedges, Higgins, & Rothstein, 2005). Hedges' g was computed to measure the size of the difference in response types for single- and repeated-event groups. Positive g values indicate an increase on a response type for the single-event group, whereas negative values indicate an increase for the repeated-event group. Effect sizes with 95% confidence intervals (reported in square brackets) that do not overlap with zero indicate a significant difference. Effect sizes were derived from means, standard deviations, and sample sizes for all response type measures except d' and c. For these two

exceptions, the effect size was computed using group-level scores and p values obtained by estimating variance for group-level d'and c scores (Banks, 1970; Gourevitch & Galanter, 1967). All analyses were weighted using the random-effects model. The Qtest of homogeneity was computed as a significance test for variability in effect sizes.  $I^2$  was computed to measure the proportion of variability attributed to effect size heterogeneity, as opposed to sampling error. For all main effects, forest plots are reported to depict the effect size and 95% confidence intervals for each primary study.

We tested for the presence of outliers and publication bias. An effect size with a standardized residual greater than 1.96 was classified an outlier (Hedges & Olkin, 1985). Whenever an outlier was detected, we conducted a sensitivity analysis by removing outliers with an iterative procedure and assessing the change in effect size as each outlier was removed (Higgins, 2008). Publication bias was first assessed via visual analysis of funnel plot symmetry and then formally assessed via a trim-and-fill procedure. An asymmetrical funnel plot is indicative of publication bias. The trim-and-fill procedure specifies the number of imputed studies that would be required to make the funnel plot symmetrical (Duval & Tweedie, 2000). Using this procedure, we computed an adjusted effect size indicative of how the observed effect size would change after incorporating the imputed effect sizes. If publication bias and outliers were detected, effect size estimates were always adjusted from the original, unadjusted estimate.

#### Results

Reported statistics include the number of studies (k), the number of participants (N), the weighted means (rates, d', c), the effect size (g) and 95% confidence intervals (LL, UL), the significance test (z, p), and the heterogeneity indices  $(Q, df, p, l^2)$ . For consistency, zstatistics are always reported as absolute values. Confidence intervals in text are reported in square brackets. Forest plots are reported along with the main effect analyses to display the distri-

Main Effects for Comparisons Between Single- and Repeated-Event Conditions

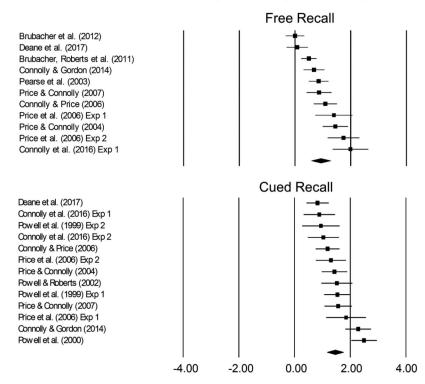
	Response type			Event type		Effect size & 95% CIs			Test of NULL		Heterogeneity			
Test		k	Ν	Single	Repeated	g	LL	UL	z	$p \leq$	Q	df	$p \leq$	$I^2$
Free recall	Correct	11	1144	.28	.13	.93	.58	1.27	5.24	.001	74.50	10	.001	86.6
	Int. intrusion	6	459	.01	.18	97	-1.55	36	3.28	.001	40.11	5	.001	87.5
	Correct + Int. I.	6	459	.29	.27	.14	07	.35	1.28	.202	6.12	5	.295	18.3
	Ext. intrusion	8	975	.04	.03	.15	.02	.27	2.23	.026	7.05	7	.424	.6
	Suggested recall	4	299	.06	.08	20	55	.14	1.15	.250	6.32	3	.097	52.5
	Don't know	2	166	.03	.01	.09	98	1.16	.16	.876	9.87	1	.002	89.9
Cued recall	Correct	13	1051	.50	.29	1.46	1.16	1.75	9.64	.001	52.39	12	.001	77.1
	Int. intrusion	7	513	.03	.27	-2.01	-2.60	-1.43	6.75	.001	42.38	6	.001	85.8
	Correct + Int. I.	7	513	.57	.66	33	79	.13	1.42	.155	36.85	6	.001	83.7
	Ext. intrusion	10	833	.13	.08	.55	.24	.87	3.42	.001	43.40	9	.001	79.3
	Don't know	8	619	.17	.16	.11	17	.39	.75	.454	20.27	7	.005	65.5
	Suggested recall	9	707	.14	.16	16	55	.23	.80	.426	50.66	8	.001	84.2
Recognition	Hit	6	619	.86	.81	.38	.04	.73	2.17	.030	23.13	5	.001	78.4
-	False alarm	6	619	.38	.46	24	46	02	2.14	.032	9.58	5	.088	47.8
	Sensitivity	6	619	1.50	1.02	.23	.08	.39	2.91	.004	.58	5	.989	.0
	Response bias	6	619	42	40	02	20	.17	.21	.837	6.76	5	.239	26.0

*Note.* Values for event type are d' scores for sensitivity, c scores for response bias, and rates for all other response types. Correct + Int. I. = Items from the target and nontarget instances.

Table 3
Moderating Effects of Age and Delay in Comparisons Between Single- and Repeated-Event Conditions

			Group		Effect	size & 959	% CIs	Test o	of null	Moderator test		
Test	Moderator	Response type		k	g	LL	UL	z	$p \leq$	Q	df	$p \leq$
Free recall	Age	Correct recall	Younger	3	.60	24	1.44	1.40	.161	.11	1	.746
	e		Older	3	.44	01	.90	1.91	.055			
		Ext. intrusion	Younger	2	.04	40	.48	.18	.861	.21	1	.650
			Older	2	.17	.19	.04	.90	.367			
Cued recall	Age	Correct recall	Younger	2	1.57	1.12	2.02	6.84	.001	.31	1	.576
	e		Older	2	2.29	20	4.79	1.80	.072			
		Suggested recall	Younger	2	.10	73	.95	.25	.806	.13	1	.719
		66	Older	2	29	-2.24	1.67	.29	.774			
	Delay	Correct recall	Shorter	3	1.87	.72	3.02	3.19	.001	.02	1	.896
			Longer	3	1.96	1.33	2.59	6.14	.001			
		Ext. intrusion	Shorter	3	.49	.16	.83	2.90	.004	.11	1	.744
			Longer	3	.57	.24	.91	3.33	.001			
		Don't know	Shorter	3	.13	44	.71	.45	.652	<.01	1	.961
			Longer	3	.12	22	.45	.68	.496			
		Suggested recall	Shorter	3	18	51	.15	1.08	.279	6.96	1	.008
		20	Longer	3	.67	.13	1.21	2.43	.015			

Note. Younger = 6.4 years or younger, Older = 6.5-8.4 years; Shorter delay = Less than 7 days; Longer delay = 7 or more days.



# Correct Details (Narrowly Defined)

*Figure 2.* Forest plot for comparison between single- and repeated-event conditions in free recall and cued recall of correct details (narrowly defined to include only details experienced during a target instance). Individual effect sizes are depicted as rectangles, with 95% confidence intervals depicted as horizontal lines. The average weighted summary effect size and 95% confidence intervals are depicted as a diamond. All effect sizes are Hedges' *g.* Positive *g* values indicate an increase in correct details for the single-event group. Negative values indicate an increase in correct details for the repeated-event group.

bution of effect sizes in the primary studies. The data for these analyses are available at osf.io/avycj.

### Single Versus Repeated Event Analyses

Table 2 presents statistics from the main effect comparisons between single- and repeated-event conditions on free recall, cued recall, and recognition tests. Statistics for moderator effects on the differences between single and repeated events are reported in Table 3 (for the age moderator analysis, we only found sufficient data to compare children 6.4 years or younger and children 6.5–8.4 years old, described as younger vs. older). We draw attention to all significant moderator effects in text.

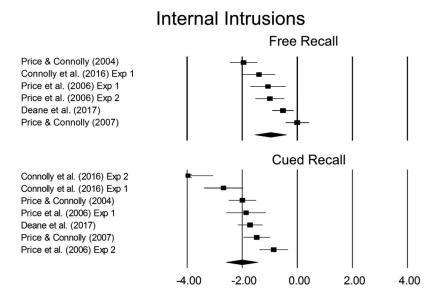
### Free and Cued Recall Questions

**Correct details (defined narrowly).** Correct details, defined narrowly as correct recall of a target instance, were more likely to be recalled by single-event than repeated-event children. In free and cued recall, the mean proportion of correct details was greater for the single-event group than for the repeated-event group, free recall: g = 0.93 [0.58, 1.27], cued recall: g = 1.46 [1.16, 1.75]. Significant heterogeneity of effect sizes was detected for both test formats (see Figure 2). An outlier was detected in the cued recall analysis (Powell, Roberts, & Thomson, 2000). With this outlier removed, the effect size for cued recall reduced to g = 1.36 [1.11, 1.62] and another outlier was detected (Connolly & Gordon, 2014). With the second outlier removed, the effect size for cued recall reduced to g = 1.27 [1.08, 1.45]. No publication bias was detected in free or cued recall of correct details.

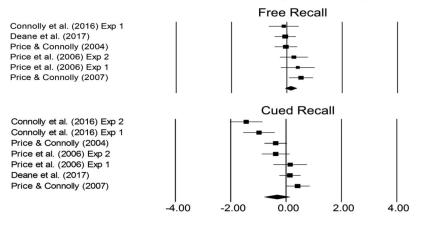
**Internal intrusions.** Participants in the repeated-event conditions were more likely than participants in the single-event condition to report details that were experienced during nontarget instances (for single-event children, this is a measure of reporting details experienced in nontarget instances by repeated-event children by chance). Repeated-event participants recalled significantly more details from nontarget instances than single-event participants, free recall: g = -0.97 [-1.55, -0.36], cued recall: g = -2.01 [-2.60, -1.43]. Significant heterogeneity of effect sizes was detected for free and cued recall of internal intrusions (see Figure 3). In free recall, an asymmetrical funnel plot was suggestive of publication bias, leading to the imputation of one study via trim and fill analysis and a decrease in the adjusted effect size, adjusted g = -0.77 [-1.38, -0.16]. One outlier was detected in the cued recall analysis (Connolly et al., 2016, Exp. 2). With this outlier removed, the effect size for cued recall reduced to g = -1.73 [-2.17, -1.29].

**Correct details (defined broadly).** A further analysis was performed using the broad definition of accuracy that included items experienced during the target instance (correct) and items experienced by repeated-event children in nontarget instances (internal intrusions). In free recall, the rates for single-event children and repeated-event children did not significantly differ, g = 0.14 [-0.07, 0.35]. The rates for single- and repeated-event children also did not significantly differ in cued recall, g = -0.33 [-0.79, 0.13]. Significant heterogeneity was detected in cued recall, but not in free recall (see Figure 4). No publication bias or outliers were detected.

**External intrusions.** External intrusions were significantly more likely to be reported for single event conditions than for repeated-event conditions, free recall: g = 0.15 [0.02, 0.27], cued recall: g = 0.55 [0.24, 0.87]. Significant heterogeneity was de-



*Figure 3.* Forest plot for comparison between single- and repeated-event conditions in free recall and cued recall of internal intrusions. Individual effect sizes are depicted as rectangles, with 95% confidence intervals depicted as horizontal lines. The average weighted summary effect size and 95% confidence intervals are depicted as a diamond. All effect sizes are Hedges' g. Positive g values indicate an increase in internal intrusions for the single-event group. Negative values indicate an increase in internal intrusions for the repeated-event group. The horizontal line with an arrow indicates that the confidence interval exceeds Hedges' g = -4.00.

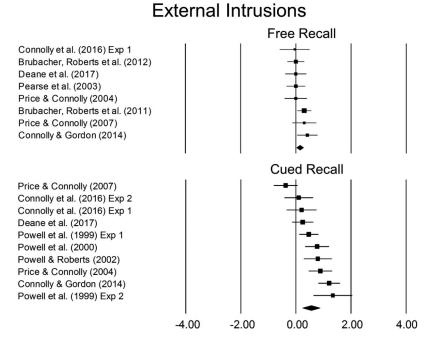


# Correct Details (Broadly Defined)

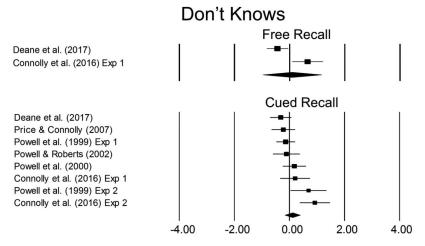
*Figure 4.* Forest plot for comparison between single- and repeated-event conditions in free recall and cued recall of correct details (broadly defined to include details experienced in both target and nontarget instances). Individual effect sizes are depicted as rectangles, with 95% confidence intervals depicted as horizontal lines. The average weighted summary effect size and 95% confidence intervals are depicted as a diamond. All effect sizes are Hedges' *g*. Positive *g* values indicate an increase in correct details, broadly defined, for the single-event group. Negative values indicate an increase in correct details, broadly defined, for the repeated-event group.

tected in cued recall, but not in free recall (see Figure 5). No publication bias or outliers were detected.

**Do not knows.** The rates of do not know responses for singlerelative to repeated-event conditions did not significantly differ. The differences were nonsignificant in both free recall, g = 0.09 [-0.98, 1.16], and cued recall, g = 0.11 [-0.17, 0.39]. Significant heterogeneity was detected in free and cued recall (see Figure 6). In cued recall, an asymmetrical funnel plot was indicative of



*Figure 5.* Forest plot for comparison between single- and repeated-event conditions for external intrusions in tests of free recall and cued recall. Individual effect sizes are depicted as rectangles, with 95% confidence intervals depicted as horizontal lines. The average weighted summary effect size and 95% confidence intervals are depicted as a diamond. All effect sizes are Hedges' *g*. Positive *g* values indicate an increase in external intrusions for the single-event group. Negative values indicate an increase in external intrusions for the repeated-event group.



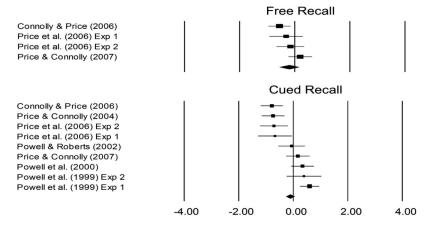
*Figure 6.* Forest plot for comparison between single- and repeated-event conditions for do not knows in tests of free recall and cued recall. Individual effect sizes are depicted as rectangles, with 95% confidence intervals depicted as horizontal lines. The average weighted summary effect size and 95% confidence intervals are depicted as a diamond. All effect sizes are Hedges' *g*. Positive *g* values indicate an increase in do not knows for the single-event group. Negative values indicate an increase in do not knows for the repeated-event group.

publication bias and the trim and fill procedure resulted in the addition of one study and a decrease in the adjusted effect size, adjusted g = 0.02 [-0.14, 0.19]. Also in cued recall, an outlier was detected (Connolly et al., 2016, Exp. 2). With this outlier removed, the estimate of the effect size reduced to g = -0.02 [-0.23, 0.20] and another outlier was detected (Powell et al., 1999). With the second outlier removed, the effect size estimate for cued recall increased to g = -0.09 [-0.27, 0.08].

**Suggested details.** The proportion of suggested details reported for single- and repeated-event conditions did not significantly differ, free recall: g = -0.20 [-0.55, 0.14], cued recall: g = -0.16 [-0.55, 0.23]. Significant heterogeneity was detected

in cued recall, but not in free recall (see Figure 7). In cued recall, an asymmetrical funnel plot was indicative of publication bias and the trim and fill procedure resulted in the addition of one study and a decrease in the adjusted effect size, adjusted g = -0.08 [-0.46, 0.30]. No outliers were detected.

A significant moderator effect of delay was detected in cued recall of suggested details, Q(1) = 6.97, p = .008 (see Table 3). At delays of less than one week, the proportion of suggested details reported was numerically greater for repeated-event children (M = 0.10) than for single-event children (M = 0.08), g = -0.18 [-0.51, 0.15]. Conversely, at delays of one week or greater, the proportion of suggested details reported was significantly greater



## Suggested Details

*Figure 7.* Forest plot for comparison between single- and repeated-event conditions for free recall and cued recall of suggested details. Individual effect sizes are depicted as rectangles, with 95% confidence intervals depicted as horizontal lines. The average weighted summary effect size and 95% confidence intervals are depicted as a diamond. All effect sizes are Hedges' *g*. Positive *g* values indicate an increase in suggested details for the repeated-event group. Negative values indicate an increase in suggested details for the repeated-event group.

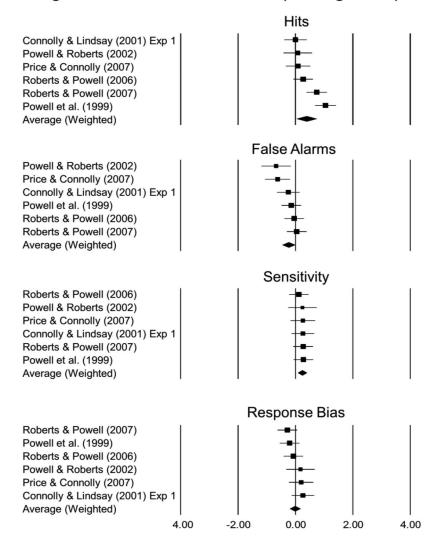
for single-event (M = 0.20) than repeated-event children (M = 0.11), g = 0.67 [0.13, 1.21]. Given that delay was only manipulated in three studies, we recommend caution in interpreting this moderator effect.

# **Recognition Questions**

As previously discussed, recognition questions were only asked in suggestibility studies and so a false alarm is a "yes" response to a question about a nonexperienced detail that had been suggested. On recognition tests, participants in the singleevent conditions consistently outperformed participants in the repeated-event conditions (see Figure 8). The hit rate for singleevent groups was significantly higher than the hit rate for repeated-event groups, g = 0.38 [0.04, 0.73], with significant heterogeneity in effect sizes. No outliers or publication bias was detected. Single-event groups were also significantly less likely than repeated-event groups to make a false alarm, g = -0.24[-0.46, -0.02], with no significant heterogeneity detected. An asymmetrical funnel plot for the false alarm analysis indicated the presence of publication bias, leading to the imputation of one study via trim and fill analysis and a decrease in the adjusted effect size to g = -0.18 [-0.41, -0.05].

Computation of the signal detection measure d' revealed significantly higher sensitivity for single-event groups relative to repeated-event groups, g = 0.23 [0.08, 0.39]. The higher sensitivity for single-event participants indicates they were better able to

# Signal Detection Measures (Recognition)



*Figure 8.* Forest plot for comparison between single- and repeated-event conditions in hits, false alarms, sensitivity (d'), and response bias (c). Individual effect sizes are depicted as rectangles, with 95% confidence intervals depicted as horizontal lines. The average weighted summary effect size and 95% confidence intervals are depicted as a diamond. All effect sizes are Hedges' g. Positive g values indicate an increase in a given response type for the single-event group. Negative values indicate an increase in a given response type for the repeated-event group.

	Response type	k		Delay		Effect size & 95% CIs			Test o	of null	Heterogeneity			
Test			Ν	Shorter	Longer	g	LL	UL	z	$p \leq$	Q	df	$p \leq$	$I^2$
Cued recall	Correct recall	9	724	.42	.24	.72	.52	.91	7.31	.001	11.81	8	.160	32.3
	Int. intrusion	5	250	.27	.35	39	67	12	2.79	.005	9.26	5	.099	46.0
	Ext. intrusion	6	302	.08	.11	05	28	.18	.41	.681	5.41	5	.368	7.5
	Don't know	5	250	.12	.13	04	44	.36	.19	.847	10.23	4	.037	60.9
	Suggested recall	5	250	.14	.19	24	54	.06	1.57	.116	5.73	4	.220	30.2

Table 4Effects of Delay in Repeated Event–Only Studies

Note. Shorter = less than 7 days; Longer = 7 days or more.

Age Differences in Repeated Event–Only Studies

		Response type			Age		Effect size & 95% CIs			Test of null		Heterogeneity			
Set	Test		k	Ν	Younger	Older	g	LL	UL	z	$p \leq$	Q	df	$p \leq$	$I^2$
1	Free recall	Correct recall	5	331	.14	.27	55	77	33	4.84	.001	1.44	4	.837	.0
		Int. intrusion	5	283	.14	.19	26	50	03	2.18	.029	2.67	3	.445	.0
		Ext. intrusion	2	198	.05	.03	.29	01	.60	1.90	.058	1.18	1	.277	15.2
	Cued recall	Correct recall	9	564	.27	.38	55	82	29	4.11	.001	17.92	8	.022	55.4
		Int. intrusion	3	163	.42	.51	41	72	10	2.61	.009	.89	2	.642	.0
		Ext. intrusion	3	176	.25	.16	.20	20	.61	.98	.327	3.78	2	.151	47.1
		Don't know	3	163	.22	.09	.67	.36	.98	4.18	.001	.58	2	.749	.0
		Suggested recall	3	172	.38	.51	17	85	.52	.48	.634	10.10	2	.006	80.2
2	Cued recall	Correct recall	2	333	.15	.19	27	49	05	2.43	.015	1.04	1	.307	4.0
		Int. intrusion	2	333	.40	.44	19	41	.02	1.74	.081	.14	1	.711	.0
		Ext. intrusion	2	333	.08	.09	12	34	.09	1.14	.254	.54	1	.461	.0
		Don't know	2	333	.35	.26	.43	.21	.65	3.86	.001	.64	1	.425	.0

Note. Set 1: Younger = 6.4 years or younger, Older = 6.5-8.4 years. Set 2: Younger = 6.5-8.4 years, Older = 8.5-10.0 years.

discriminate between correct and false details than were repeatedevent participants. An asymmetrical funnel plot for the analysis of the sensitivity measure (d') indicated the presence of publication bias, leading to the imputation of two studies via trim and fill analysis and a decrease in the adjusted effect size, adjusted g =0.21 [0.07, 0.34]. No outliers were detected in the sensitivity analysis.

For the response bias measure, the single- and repeated-event groups produced *c* scores that did not significantly differ, g = -0.02 [-0.20, 0.17]. The *c* values in both conditions were negative (see Table 2), indicating the respondents were biased toward reporting that an item was experienced regardless of whether they had taken part in a single event or a repeated event. No outliers or publication bias were detected in the response bias analysis.

#### **Repeated Event–Only Analyses**

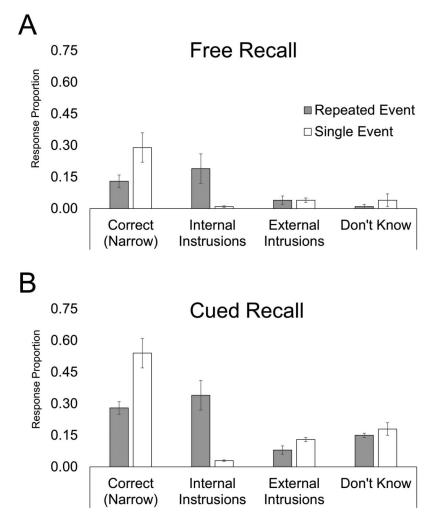
We examined delay effects and age differences in all studies that contained a repeated event, including those that did not contain a single-event comparison group. Two significant effects of delay were detected (see Table 4). In cued recall, delays of 7 days or more led to fewer correct details, g = 0.72 [0.52, 0.91], and more internal intrusions, g = -0.39 [-0.67, -0.12], compared with delays of fewer than 7 days. Two sets of age comparisons were performed: (Set 1) 6.4 years or under versus 6.5-8.4 years and (Set 2) 6.5-8.4 years versus 8.5-10.0 years (see Table 5). In Set 1, the younger children reported fewer correct details in both free, g = -0.55 [-0.77, -0.33], and cued recall, g = -0.55 [-0.82, -0.29], and they also reported fewer internal intrusions in both free, g = -0.26 [-0.50, -0.03], and cued recall, g = -0.41 [-0.72, -0.10]. The only additional significant effect in Set 1 was for do not know responses in cued recall, which were reported more frequently by younger children than older children, g = 0.67 [0.36, 1.00]. In Set 2, two significant effects were detected: compared with the 8.5- to 10-year-olds, the 6.5- to 8.4-year-olds reported fewer correct details, g = -0.27 [-0.49, -0.05], and more do not knows, g = 0.43 [0.21, 0.65] in cued recall.

#### Discussion

# **Response Profiles of Repeated-Event and Single-Event Children When Asked to Describe an Instance**

Our first goal in this meta-analysis was to provide a profile of responses for children who had experienced a repeated and single event. As described in the Results section and illustrated in Figure 9, the typical repeated- and single-event response profiles have some different and some similar characteristics. Specifically, compared with single-event children, repeatedevent children who are asked to recall a target instance provide (a) fewer correct details in both free and cued recall, (b) a

Table 5



*Figure 9.* Profiles of repeated-event (RE) and single-event (SE) children's responses in free and cued recall (panels A and B, respectively). Data are unweighted means from experimental comparisons between RE and SE. Error bars are standard errors.

greater number of internal intrusions in free and cued recall, (c) fewer external intrusion errors in free and cued recall, and (d) a comparable number of "don't know" responses in free and cued recall. Points 1 and 2 are discussed in the next section. With regard to Points c and d, if details are linked to memory for specific instances and memory for entire instances decays as predicted by FTT, one would expect repeated-event children to respond nonsubstantively (i.e., "don't know") or with details that had not occurred at all (i.e., external intrusions). In fact, repeated-event children were not more likely to respond "don't know" and they were less likely than single-event children to report an external intrusion. Importantly, there were few significant moderating effects of age, delay, and suggested details presented during a biasing interview in our comparisons between repeated- and single-event conditions. Although there was low power in the moderator analyses, the pattern of results suggests that the different reporting patterns for single and repeated events are similarly affected by these factors.

#### Narrow Versus Broad Definition of Accuracy

Recall that a narrow definition of accuracy is often used in the repeated-event literature to reflect particularization requirements for discrete charges in most common-law jurisdictions which require children to describe each instance of abuse charged in as much detail as possible. When accuracy is defined narrowly, single-event children are substantially more accurate than repeated-event children. However, we argue that a narrow definition of accuracy understates repeated-event children's ability to report what happened. Our data support this conclusion (for a related idea on requesting interviewees to report details from an event at a general or coarse-grain level in comparison with a fine-grain level, see Brewer, Vagadia, Hope, & Gabbert, 2018). Across studies that contained correct and internal intrusion data for both repeated- and single-event groups, the rate of correct responses was similar across groups when accuracy was defined broadly. This is consistent with the conclusion from the previous section; repeated-event children remember what happened as well as single-event children, but they have difficulty identifying when details happened.

It is possible that what repeated-event children are able to remember is a kind of list of experienced details that are not linked to individual instances. Thus, "remembering" an instance of a repeated event may not be reproductive in the sense that children retrieve memory for an entire instance of a repeated event. Rather, "remembering" an instance of a repeated event may be largely reconstructive such that children report what happened and attribute details to the instance in which it probably happened. This is consistent with script theory.

If the process of "remembering" an instance of a repeated event is largely reconstructive, the task of interviewers might be to help children to reconstruct what likely happened during particular instances to fulfill particularization requirements for discrete charges. Although reconstruction of particular instances is likely what happens when the repeated instances of abuse were very similar and occurred in close temporal proximity, the rhetoric is unsettling. Imagine that a person could be charged criminally for something that probably happened during particular instances. Alternatively, some jurisdictions have adopted continuous CSA statutes to account for how children remember repeated events (Woiwod & Connolly, 2017). In jurisdictions that have continuous CSA statutes, particularization requirements are relaxed; children report what generally happens and supply some details from different instances without the burden of attributing details to each instance charged. This meta-analysis demonstrates that the evidentiary requirements of continuous CSA statutes reflect the capabilities of complainants of repeated abuse.

# Suggestibility to Details Presented in a Biasing Interview

Researchers have posited that the type of question and the thematic relation between experienced and suggested details account for differences in suggestibility during an interview between repeated- and single-event children (Connolly & Price, 2006; Roberts & Powell, 2006). Because of lack of data, we were unable to test the effect of thematic relationship and so this possibility remains open. However, we found that the type of question accounts for some of the differences in repeatedand single-event children's suggestibility. There were no differences between repeated- and single-event children's suggestibility in response to free and cued recall. There were differences in responses to recognition questions. In response to recognition questions, single-event children had a higher hitrate (i.e., "yes" responses for an experienced detail) and they were less likely to make a false alarm (i.e., "yes" responses for a suggested detail that was not experienced) compared to repeated-event children. We used the hit rate and false alarm rate to compute sensitivity and response bias (MacMillan & Creelman, 1991) and found a higher rate of sensitivity (i.e., ability to discriminate between true and false details) for singleevent than repeated-event children, with similar bias among single-event and repeated-event children. This pattern is consistent with the possibility that repeated-event children were more suggestible than single-event children.

Differences in sensitivity can be explained by the sourcemonitoring framework, which describes the decision-making process of attributing retrieved details to their source (e.g., Johnson, Hashtroudi, & Lindsay, 1993). In the presence of suggestion, the source-monitoring framework would predict that suggested variable details that are highly similar to experienced details enhance suggestibility among both single- and repeated-event children. However, this effect would be particularly pronounced for repeated-event children because of the larger number of sources (i.e., experienced details) that are similar to the suggestions (e.g., Lindsay, Johnson, & Kwon, 1991).

Forensic interviewing protocols such as the NICHD Protocol caution against recognition questions (e.g., Lamb, Orbach, Hershkowitz, Horowitz, & Abbott, 2007). Our findings provide further reason to support this recommendation. Recognition questions are particularly problematic for repeated-event children, and we speculate especially so if the question contains information not already disclosed by the child (also see Brubacher et al., 2014).

# Repeated-Event Responses as a Function of Age and Delay

To further study the repeated-event response profile, we examined repeated-event studies that contained different ages and interview delays and found a predictable improvement in performance across ages. Consistent with the age groups used by researchers included in this meta-analysis, we examined three age groups (6.4 years or younger, 6.5 to 8.4 years, and 8.5 to 10.0 years). When we compared children's responses who were 6.4 years or under with children who were 6.5 to 8.4 years, we found that older children reported more correct responses and more internal intrusions in both free and cued recall. Older children were also less likely to respond "don't know" to a cued recall question. In analyses comparing 6.5- to 8.4-year-olds and 8.5- to 10.0-yearolds, older children reported more correct details and fewer "don't know" responses in cued recall.

It is well-known that memory declines over time. In our metaanalysis, we had sufficient data to compare repeated-event studies that included delays of less than one week and one week or more. We found that there was a higher rate of correct responses when the delay was less than one week than when it was one week or more. The rate of internal intrusions increased following a longer delay.

#### **Limitations and Future Research**

There are two types of details utilized by repeated-event researchers that enable a test of instance memory: variable details with options that predictably change across instances and deviation details that are unpredictable changes that occur in one instance. The typical repeated-event paradigm contains highly predictable changes and the data we present in this meta-analysis represent what children recall about variable details. Therefore, our conclusions can only apply when instances in the series are highly similar to each other; other accurate statements may have been provided by children but were not reported in the included studies. This experimental reality may not be reflected in all cases of child abuse, and in particular, those with varied forms of abuse. In this meta-analysis, we were unable to include deviation details because there was too much variability in how deviations were defined by researchers (e.g., Brubacher, Glisic, et al., 2011; Connolly et al., 2016; Farrar & Goodman, 1990, 1992). Based on our reading of the extant literature, we speculate that deviations that occur in one instance of a repeated event may enhance overall accuracy, particularly if a broad definition of accuracy is used. Future research on repeated events should consider instances that contain greater variability within the series and, in particular, with regard to details such as event structure and location.

Researchers in the repeated-event literature have often designated the last instance as the target instance; in 15 of the 23 studies that met the inclusion criteria for this meta-analysis, the last instance was the target instance. Directing children to the last instance does not necessarily underestimate (or overestimate) children's ability to recall instances. Connolly et al. (2016) found that children remembered the first and last instances better than the middle instances when asked to recall all instances after a short delay. Research suggests that repeated-event children's reports of the first instance may be more accurate than their reports of any other instance, particularly after a lengthy delay (Connolly et al., 2016; Hudson, 1990; Woiwod, Coburn, Bernstein, Alder, & Connolly, 2017). Therefore, whether a narrow or broad definition is applied, differences in recall between repeated- and single-event conditions may be smaller when repeated-event children are asked about the first instance.

Depending on a child's metacognitive development, accurate recall of instances by repeated-event children may increase if children are asked to report the time they remember "best"—a prompt that is often given in forensic interviews of children who allege repeated abuse (e.g., Brubacher, Glisic, et al., 2011; Brubacher, Roberts, & Powell, 2012; Lamb et al., 2007). Future research should investigate differences in accuracy rates among children who are asked to recall the time they remember "best" compared with other instances. If children are asked to recall all instances of a repeated event, this enables a test of the time that children actually remember best.

The instances in the studies included in this meta-analysis occurred close together: within two weeks (20 experiments), within one week (6 experiments), or within two days (5 experiments). In many cases of repeated CSA, abuse occurs over a much longer period of time (see Connolly et al., 2015; Connolly & Read, 2006). Research on the temporal distance between instances suggests that encoding of individual instances is enhanced when spacing is distributed rather than massed (e.g., Bellezza & Young, 1989; Price, Connolly, & Gordon, 2006). Future studies should seek to incorporate sessions that are distributed across several weeks or months.

The repeated-event literature has increased over the past 25 years, but we did not have many studies for some variables in this meta-analysis and were unable to examine some important variables, such as the type of detail suggested during a biasing interview. Complainants of CSA are often interviewed multiple times and these findings do not extend to repeated interviews (see Price et al., 2016). The repeated-event literature to date consists primarily of studies in which researchers have used predictable changes that occur across instances, spacing between instances which is shorter than may occur in repeated CSA, short delays to the interview, and a single interview. The next generation of repeated-event studies would benefit from

using paradigms that contain greater variability between instances, instances that are further spaced, interview delays that are months or years after the experienced event, and an interview protocol that follows current interviewing recommendations for complainants of repeated crimes, such as asking children to recall the time they "remember best." The repeatedevent literature will best inform policy recommendations in the future if researchers include both a narrow and broad definition of accuracy and employ paradigms that more closely resemble the characteristics of repeated CSA cases.

## Conclusions

When repeated- and single-event children's memory is compared, it is both remarkably similar and remarkably dissimilar, depending on the definitions adopted by researchers. When a narrow definition of accuracy is used, repeated-event children are much less accurate than single-event children. However, when accuracy is defined broadly, differences in accuracy between single-event and repeated-event children disappear. Interestingly, repeated-event children were less likely than single-event children to report a detail that had not been experienced and they were just as likely to provide a substantive response (i.e., no differences in "don't know" responses). Together, these data are consistent with the possibility that repeated-event children remember what happened as well as single-event children but have difficulty recalling when details happened. This suggests that "remembering" an instance of a repeated event is largely reconstructive rather than reproductive. A narrow definition of accuracy that presupposes that memory is reproductive is in line with jurisdictions that charge repeated CSA as discrete offenses. Some jurisdictions are more in line with a reconstructive approach to remembering repeated events and have adopted continuous CSA legislation that relaxes particularization requirements.

#### References

\*Denotes that the study was used in the meta-analysis.

- Banks, W. P. (1970). Signal detection theory and human memory. Psychological Bulletin, 74, 81–99. http://dx.doi.org/10.1037/h0029531
- Bellezza, F. S., & Young, D. R. (1989). Chunking of repeated events in memory. *Journal of Experimental Psychology: Learning, Memory, and Cognition*, 15, 990–997. http://dx.doi.org/10.1037/0278-7393.15.5.990
- Borenstein, M., Hedges, L. V., Higgins, J. P. T., & Rothstein, H. R. (2005). Comprehensive meta analysis: Version 2 [Computer software]. Englewood, NJ: Biostat.
- Brainerd, C. J., & Reyna, V. F. (1990). Gist is the gist: Fuzzy-trace theory and the new intuitionism. *Developmental Review*, 10, 3–47. http://dx .doi.org/10.1016/0273-2297(90)90003-M
- Brainerd, C. J., & Reyna, V. F. (1998). Fuzzy-trace theory and children's false memories. *Journal of Experimental Child Psychology*, 71, 81–129. http://dx.doi.org/10.1006/jecp.1998.2464
- Brainerd, C. J., & Reyna, V. D. (2002). Fuzzy-trace theory and false memory. *Current Directions in Psychological Science*, 11, 164–169. http://dx.doi.org/10.1111/1467-8721.00192
- Brainerd, C. J., Reyna, V. F., & Forrest, T. J. (2002). Are young children susceptible to the false-memory illusion? *Child Development*, 73, 1363– 1377. http://dx.doi.org/10.1111/1467-8624.00477
- Brainerd, C. J., Reyna, V. F., Howe, M. L., & Kingma, J. (1990). The development of forgetting and reminiscence. *Monographs of the Society for Research in Child Development*, 55(3–4, Whole No. 222).

114

- Brewer, N., Vagadia, A. N., Hope, L., & Gabbert, F. (2018). Interviewing witnesses: Eliciting coarse-grain information. *Law and Human Behavior*, 42, 458–471. http://dx.doi.org/10.1037/lbb0000294
- \*Brubacher, S. P., Glisic, U., Roberts, K. P., & Powell, M. (2011). Children's ability to recall unique aspects of one occurrence of a repeated event. *Applied Cognitive Psychology*, 25, 351–358. http://dx.doi.org/10 .1002/acp.1696
- Brubacher, S. P., Powell, M. B., & Roberts, K. P. (2014). Recommendations for interviewing children about repeated experiences. *Psychology*, *Public Policy, and Law, 20,* 325–335. http://dx.doi.org/10.1037/ law0000011
- \*Brubacher, S. P., Roberts, K. P., & Powell, M. (2011). Effects of practicing episodic versus scripted recall on children's subsequent narratives of a repeated event. *Psychology, Public Policy, and Law, 17,* 286–314. http://dx.doi.org/10.1037/a0022793
- \*Brubacher, S. P., Roberts, K. P., & Powell, M. (2012). Retrieval of episodic versus generic information: Does the order of recall affect the amount and accuracy of details reported by children about repeated events? *Developmental Psychology*, 48, 111–122. http://dx.doi.org/10 .1037/a0025864
- Connolly, D. A., Chong, K., Coburn, P. I., & Lutgens, D. (2015). Factors associated with delays of days to decades to criminal prosecutions of child sexual abuse. *Behavioral Sciences & the Law*, 33, 546–560. http://dx.doi.org/10.1002/bs1.2185
- Connolly, D. A., & Read, J. D. (2006). Delayed prosecutions of historic child sexual abuse: Analyses of 2064 Canadian criminal complaints. *Law and Human Behavior*, 30, 409–434. http://dx.doi.org/10.1007/ s10979-006-9011-6
- \*Connolly, D. A., & Gordon, H. M. (2014). Can order of general and specific memory prompts help children to recall an instance of a repeated event that was different from the others? *Psychology, Crime & Law, 20, 852–864.* http://dx.doi.org/10.1080/1068316X.2014.885969
- \*Connolly, D. A., Gordon, H. M., Woiwod, D. M., & Price, H. L. (2016). What children recall about a repeated event when one instance is different from the others. *Developmental Psychology*, 52, 1038–1051. http://dx.doi.org/10.1037/dev0000137
- \*Connolly, D. A., & Lindsay, D. S. (2001). The influence of suggestions on children's reports of a unique experience versus an instance of a repeated experience. *Applied Cognitive Psychology*, 15, 205–223. http://dx.doi.org/ 10.1002/1099-0720(200103/04)15:2<205::AID-ACP698>3.0.CO;2-F
- \*Connolly, D. A., & Price, H. L. (2006). Children's suggestibility for an instance of a repeated event versus a unique event: The effect of degree of association between variable details. *Journal of Experimental Child Psychology*, 93, 207–223. http://dx.doi.org/10.1016/j.jecp.2005.06.004
- \*Connolly, D. A., Woiwod, D. M., & Coburn, P. I. (2014). Children's memory for an instance of a repeated event: The influences of direct causal links and participation. Unpublished data.
- Danby, M. C., Brubacher, S. P., Sharman, S. J., & Powell, M. B. (2017). The effects of one versus two episodically oriented practice narratives on children's reports of a repeated event. *Legal and Criminological Psychology*, 22, 442–454. http://dx.doi.org/10.1111/lcrp.12110
- \*Danby, M. C., Brubacher, S. P., Sharman, S. J., Powell, M. B., & Roberts, K. P. (2017). Children's reasoning about which episode of a repeated event is best remembered. *Applied Cognitive Psychology*, *31*, 99–108. http://dx.doi.org/10.1002/acp.3306
- \*Danby, M. C., Sharman, S. J., Brubacher, S. P., Powell, M. B., & Roberts, K. P. (2017). Differential effects of general versus cued invitations on children's reports of a repeated event episode. *Psychology, Crime & Law, 23, 794–811. http://dx.doi.org/10.1080/1068316X.2017.1324028*
- \*Deane, L. A., Patterson, D. P. Q., Woiwod, D. M., Coburn, P. I., & Connolly, D. A. (2017, May). The effect of mental context reinstatement on children's memory for a repeated or single event. Poster session presented at the 18th Annual Meeting of the NorthWest Cognition and Memory Conference, Burnaby, British Columbia.

- Drohan-Jennings, D. M., Roberts, K. P., & Powell, M. B. (2010). Mental context reinstatement increases resistance to false suggestions after children have experienced a repeated event. *Psychiatry, Psychology and Law, 17*, 594–606. http://dx.doi.org/10.1080/13218711003739110
- Duval, S., & Tweedie, R. (2000). A nonparametric "trim and fill" method of accounting for publication bias in meta-analysis. *Journal of the American Statistical Association*, 95, 89–98.
- Elischberger, H. B. (2005). The effects of prior knowledge on children's memory and suggestibility. *Journal of Experimental Child Psychology*, 92, 247–275. http://dx.doi.org/10.1016/j.jecp.2005.05.002
- Erskine, A., Markham, R., & Howie, P. (2002). Children's script-based inferences: Implications for eyewitness testimony. *Cognitive Development*, 16, 871–887.
- Farrar, M. J., & Boyer-Pennington, M. E. (1999). Remembering specific episodes of a scripted event. *Journal of Experimental Child Psychology*, 73, 266–288. http://dx.doi.org/10.1006/jecp.1999.2507
- Farrar, M. J., & Goodman, G. S. (1990). Developmental differences in the relation between scripts and episodic memory: Do they exist? In R. Fivush & J. A. Hudson (Eds.), *Knowing and remembering in young children* (pp. 30–64). New York, NY: Cambridge University Press.
- Farrar, M. J., & Goodman, G. S. (1992). Developmental changes in event memory. *Child Development*, 63, 173–187. http://dx.doi.org/10.2307/ 1130911
- Gourevitch, V., & Galanter, E. (1967). A significance test for one parameter isosensitivity functions. *Psychometrika*, *32*, 25–33. http://dx.doi .org/10.1007/BF02289402
- Green, D. M., & Swets, J. A. (1966). Signal detection theory and psychophysics. New York, NY: Wiley.
- Guadagno, B. L., Powell, M., & Wright, R. (2006). Police officers' and legal professionals' perceptions regarding how children are, and should be, questioned about repeated abuse. *Psychiatry, Psychology and Law,* 13, 251–260. http://dx.doi.org/10.1375/pplt.13.2.251
- Hedges, L. V., & Olkin, I. (1985). Statistical methods for meta-analysis. Orlando, FL: Academic Press.
- Higgins, J. P. T. (2008). Commentary: Heterogeneity in meta-analysis should be expected and appropriately quantified. *International Journal* of Epidemiology, 37, 1158–1160. http://dx.doi.org/10.1093/ije/dyn204
- Hubbard, K., Saykaly, C., Lee, K., Lindsay, R. C. L., Bala, N., & Talwar, V. (2016). Children's recall accuracy for repeated events over multiple interviews: Comparing information types. *Psychiatry, Psychology and Law, 23*, 849–862. http://dx.doi.org/10.1080/13218719.2016.1256015
- Hudson, J. A. (1986). Memories are made of this: General event knowledge and the development of autobiographic memory. In K. Nelson (Ed.), *Event knowledge: Structure and function in development* (pp. 97–118). Hillsdale, NJ: Erlbaum.
- Hudson, J. A. (1990). Constructive processes in children's event memory. *Developmental Psychology*, 26, 180–187. http://dx.doi.org/10.1037/ 0012-1649.26.2.180
- Hudson, J. A., & Mayhew, E. M. Y. (2009). The development of memory for recurring events. In M. Courage & N. Cowan (Eds.), *The development of memory in infancy and childhood* (pp. 69–92). New York, NY: Psychology Press.
- Hudson, J., & Nelson, K. (1986). Repeated encounters of a similar kind: Effects of familiarity on children's autobiographic memory. *Cognitive Development*, 1, 253–271. http://dx.doi.org/10.1016/S0885-2014(86)80004-1
- Johnson, M. K., Hashtroudi, S., & Lindsay, D. S. (1993). Source monitoring. Psychological Bulletin, 114, 3–28. http://dx.doi.org/10.1037/0033-2909.114.1.3
- Kuebli, J., & Fivush, R. (1994). Children's representation and recall of event alternatives. *Journal of Experimental Child Psychology*, 58, 25– 45. http://dx.doi.org/10.1006/jecp.1994.1024
- Lamb, M. E., Orbach, Y., Hershkowitz, I., Esplin, P. W., & Horowitz, D. (2007). A structured forensic interview protocol improves the quality and informativeness of investigative interviews with children: A review

of research using the NICHD Investigative Interview Protocol. *Child Abuse & Neglect, 31,* 1201–1231. http://dx.doi.org/10.1016/j.chiabu .2007.03.021

- Lamb, M. E., Orbach, Y., Hershkowitz, I., Horowitz, D., & Abbott, C. B. (2007). Does the type of prompt affect the accuracy of information provided by alleged victims of abuse in forensic interviews? *Applied Cognitive Psychology*, 21, 1117–1130. http://dx.doi.org/10.1002/acp.1318
- Lindsay, D. S., Johnson, M. K., & Kwon, P. (1991). Developmental changes in memory source monitoring. *Journal of Experimental Child Psychology*, 52, 297–318. http://dx.doi.org/10.1016/0022-0965(91)90065-Z
- Macmillan, N. A., & Creelman, C. D. (1991). Detection theory: A user's guide. United Kingdom: Cambridge University Press.
- McNichol, S., Shute, R., & Tucker, A. (1999). Children's eyewitness memory for a repeated event. *Child Abuse & Neglect*, 23, 1127–1139. http://dx.doi.org/10.1016/S0145-2134(99)00084-8
- Moher, D., Liberati, A., Tetzlaff, J., & Altman, D. G., & the PRISMA Group. (2009). Preferred reporting items for systematic reviews and meta-analyses: The PRISMA statement. *PLoS Medicine*, 6, e1000097. http://dx.doi.org/10.1371/journal.pmed.1000097
- Nelson, K., & Gruendel, J. (1981). Generalized event representations: Basic building blocks of cognitive development. In M. E. Lamb & A. L. Brown (Eds.), Advances in developmental psychology (Vol. 1, pp. 131– 158). Hillsdale, NJ: Erlbaum.
- \*Pearse, S. L., Powell, M. B., & Thomson, D. M. (2003). The effect of contextual cues on children's ability to remember an occurrence of a repeated event. *Legal and Criminological Psychology*, 8, 39–50. http:// dx.doi.org/10.1348/135532503762871228
- Phenix, T. L., & Price, H. L. (2012). Applying retrieval-induced forgetting to children's testimony. *Applied Cognitive Psychology*, 26, 796–801. http://dx.doi.org/10.1002/acp.2861
- Podirsky v. The Queen, 3 WAR 128 (1990).
- \*Powell, M. B., & Roberts, K. P. (2002). The effect of repeated experience on children's suggestibility across two question types. *Applied Cognitive Psychology*, *16*, 367–386. http://dx.doi.org/10.1002/acp.801
- \*Powell, M. B., Roberts, K. P., Ceci, S. J., & Hembrooke, H. (1999). The effects of repeated experience on children's suggestibility. *Developmental Psychology*, 35, 1462–1477. http://dx.doi.org/10.1037/0012-1649.35 .6.1462
- \*Powell, M. B., Roberts, K. P., & Thomson, D. M. (2000). The effect of a suggestive interview on children's memory for a repeated event: Does it matter whether suggestions are linked to a particular incident? *Psychiatry, Psychology and Law, 7*, 182–191. http://dx.doi.org/10.1080/ 13218710009524984
- \*Powell, M. B., Roberts, K. P., Thomson, D. M., & Ceci, S. J. (2007). The impact of experienced versus non-experienced suggestions on children's recall of repeated events. *Applied Cognitive Psychology*, 21, 649–667. http://dx.doi.org/10.1002/acp.1299
- Powell, M. B., & Thomson, D. M. (1996). Children's memory of an occurrence of a repeated event: Effects of age, repetition, and retention interval across three question types. *Child Development*, 67, 1988–2004. http://dx.doi.org/10.2307/1131605
- \*Powell, M. B., & Thomson, D. M. (1997a). Contrasting memory for temporal-source and memory for content in children's discrimination of repeated events. *Applied Cognitive Psychology*, *11*, 339–360. http://dx .doi.org/10.1002/(SICI)1099-0720(199708)11:4<339::AID-ACP460> 3.0.CO;2-O
- Powell, M. B., & Thomson, D. M. (1997b). The effect of an intervening interview on children's ability to remember one occurrence of a repeated event. *Legal and Criminological Psychology*, 2, 247–262. http://dx.doi .org/10.1111/j.2044-8333.1997.tb00346.x
- \*Powell, M. B., & Thomson, D. M. (2003). Improving children's recall of an occurrence of a repeated event: Is it a matter of helping them to generate options? *Law and Human Behavior*, 27, 365–384. http://dx.doi .org/10.1023/A:1024032932556

- Powell, M. B., Thomson, D. M., & Ceci, S. J. (2003). Children's memory of recurring events: Is the first event always the best remembered? *Applied Cognitive Psychology*, 17, 127–146. http://dx.doi.org/10.1002/ acp.864
- Price, D. W., & Goodman, G. S. (1990). Visiting the wizard: Children's memory for a recurring event. *Child Development*, 61, 664–680. http:// dx.doi.org/10.2307/1130952
- \*Price, H. L., & Connolly, D. A. (2004). Event frequency and children's suggestibility: A study of cued recall responses. *Applied Cognitive Psychology*, 18, 809–821. http://dx.doi.org/10.1002/acp.1059
- \*Price, H. L., & Connolly, D. A. (2007). Anxious and nonanxious children's recall of a repeated or unique event. *Journal of Experimental Child Psychology*, 98, 94–112. http://dx.doi.org/10.1016/j.jecp.2007.05 .002
- Price, H. L., & Connolly, D. A. (2013). Suggestibility effects persist after one year in children who experienced a single or repeated event. *Journal* of Applied Research in Memory & Cognition, 2, 89–94. http://dx.doi .org/10.1016/j.jarmac.2013.03.001
- \*Price, H. L., Connolly, D. A., & Gordon, H. M. (2006). Children's memory for complex autobiographical events: Does spacing of repeated instances matter? *Memory*, 14, 977–989. http://dx.doi.org/10.1080/ 09658210601009005
- Price, H. L., Connolly, D. A., & Gordon, H. M. (2016). Children who experienced a repeated event only appear less accurate in a second interview than those who experienced a unique event. *Law and Human Behavior*, 40, 362–373. http://dx.doi.org/10.1037/lbb0000194
- Roberts, K. P., & Blades, M. (1998). The effects of interacting in repeated events on children's eyewitness memory and source monitoring. *Applied Cognitive Psychology*, *12*, 489–503. http://dx.doi.org/10.1002/ (SICI)1099-0720(199810)12:5<489::AID-ACP535>3.0.CO;2-#
- Roberts, K. P., Brubacher, S. P., Drohan-Jennings, D., Glisic, U., Powell, M. B., & Friedman, W. J. (2015). Developmental differences in the ability to provide temporal information about repeated events. *Applied Cognitive Psychology*, 29, 407–417. http://dx.doi.org/10.1002/acp.3118
- Roberts, K. P., & Powell, M. B. (2005a). Evidence of metacognitive awareness in young children who have experienced a repeated event. *Applied Cognitive Psychology*, 19, 1019–1031. http://dx.doi.org/10 .1002/acp.1145
- Roberts, K. M., & Powell, M. B. (2005b). The relation between inhibitory control and children's eyewitness memory. *Applied Cognitive Psychol*ogy, 19, 1003–1018. http://dx.doi.org/10.1002/acp.1141
- \*Roberts, K. P., & Powell, M. B. (2006). The consistency of false suggestions moderates children's reports of a single instance of a repeated event: Predicting increases and decreases in suggestibility. *Journal of Experimental Child Psychology*, 94, 68–89. http://dx.doi.org/10.1016/j .jecp.2005.12.003
- \*Roberts, K. P., & Powell, M. B. (2007). The roles of prior experience and the timing of misinformation presentation on young children's event memories. *Child Development*, 78, 1137–1152. http://dx.doi.org/10 .1111/j.1467-8624.2007.01057.x
- Scheeringa, M. S. (2015). Untangling psychiatric comorbidity in young children who experienced single, repeated, or Hurricane Katrina traumatic events. *Child & Youth Care Forum*, 44, 475–492. http://dx.doi .org/10.1007/s10566-014-9293-7
- Slackman, E., & Nelson, K. (1984). Acquisition of an unfamiliar script in story form by young children. *Child Development*, 55, 329–340. http:// dx.doi.org/10.2307/1129946
- S v. The Queen, 168 CLR 266 (1989).
- Trocmé, N., Fallon, B., MacLaurin, B., Sinha, V., Black, T., Fast, E., . . . Holroyd, J. (2010). *Canadian Incidence Study of Reported Child Abuse* and Neglect – 2008. Ottawa, Canada: Public Health Agency of Canada.
- Woiwod, D. M., Coburn, P. I., Bernstein, D. M., Alder, A. G., & Connolly, D. A. (2017, March). Which instance of a repeated event do children

*remember best? The first, last, or time that was different?* Paper session presented at the 2017 American Psychology-Law Society Conference, Seattle, WA.

- Woiwod, D. M., & Connolly, D. A. (2017). Continuous child sexual abuse: Balancing defendants' rights and victims' capabilities to particularize individual acts of repeated abuse. *Criminal Justice Review*, 42, 206–225. http://dx.doi.org/10.1177/0734016817704700
- World Health Organization. (2002). *World report on violence and health*. Geneva, Switzerland: World Health Organization.

Received January 9, 2018 Revision received September 25, 2018 Accepted October 1, 2018

# Members of Underrepresented Groups: Reviewers for Journal Manuscripts Wanted

If you are interested in reviewing manuscripts for APA journals, the APA Publications and Communications Board would like to invite your participation. Manuscript reviewers are vital to the publications process. As a reviewer, you would gain valuable experience in publishing. The P&C Board is particularly interested in encouraging members of underrepresented groups to participate more in this process.

If you are interested in reviewing manuscripts, please write APA Journals at Reviewers@apa.org. Please note the following important points:

- To be selected as a reviewer, you must have published articles in peer-reviewed journals. The experience of publishing provides a reviewer with the basis for preparing a thorough, objective review.
- To be selected, it is critical to be a regular reader of the five to six empirical journals that are most central to the area or journal for which you would like to review. Current knowledge of recently published research provides a reviewer with the knowledge base to evaluate a new submission within the context of existing research.
- To select the appropriate reviewers for each manuscript, the editor needs detailed information. Please include with your letter your vita. In the letter, please identify which APA journal(s) you are interested in, and describe your area of expertise. Be as specific as possible. For example, "social psychology" is not sufficient—you would need to specify "social cognition" or "attitude change" as well.
- Reviewing a manuscript takes time (1–4 hours per manuscript reviewed). If you are selected to review a manuscript, be prepared to invest the necessary time to evaluate the manuscript thoroughly.

APA now has an online video course that provides guidance in reviewing manuscripts. To learn more about the course and to access the video, visit http://www.apa.org/pubs/journals/resources/ review-manuscript-ce-video.aspx.